

HKU ONLINE APPLICATION SYSTEM

Step by Step Guide (For Sub-Degree Applicants)

Step 0: Prepare your application

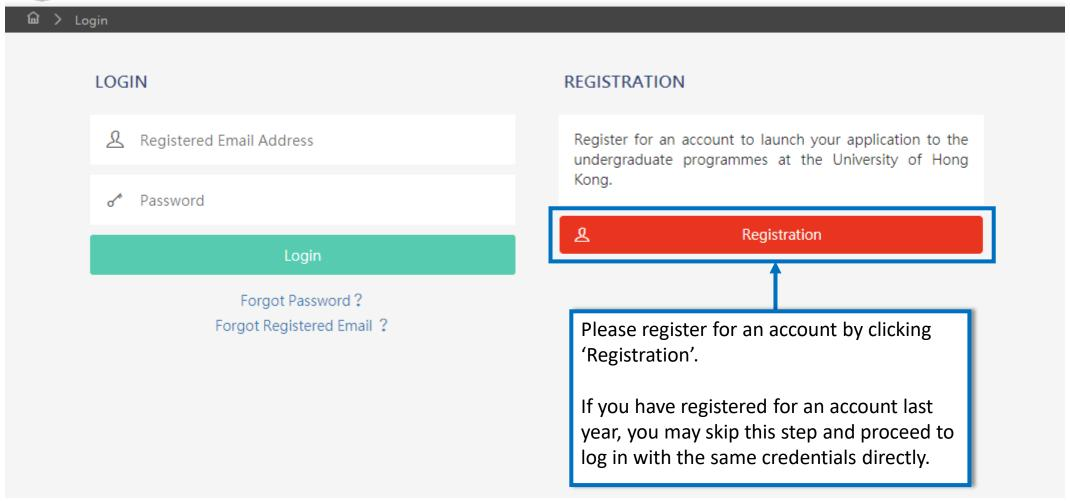
Prepare the below documents before you start your application

To be prepared before submission		To be uploaded after payment of application fee		To be provided by your referee(s)	
√	Personal Information including a valid email address	✓	Personal statement	✓	Reference letter(s)
•	Your identity document ssport / Hong Kong Identity Card / other travel cument)	✓	Associate Degree / Higher Diploma transcript, high school transcript		
✓	Choice of programmes	✓	CV, certificates and awards		
✓	A valid credit card (VISA or MasterCard) for payment of the application fee	✓	Certificates of public examinations and proof of English language and second language proficiency		
		✓	Degree certificates and official transcripts (for current university students)		
		✓	Any other required documents you would like to add to support your application		

Step 1: Create an application account



HKU Application System for Undergraduate Programmes
The University of Hong Kong





HKU Application System for Undergraduate Programmes

The University of Hong Kong

A > Re

Registration > Declaration

← Declaration

- I declare that the information to be given in support of my undergraduate application is accurate and complete, and I understand that any misrepresentation will disqualify my application to the University.
- I authorize The University of Hong Kong to obtain, and the relevant examination authorities, assessment bodies or academic institutions in Hong Kong and elsewhere to release any and all information about my public examination results, records of studies or professional qualifications. I also authorize the University to use my data in this form for the purpose of obtaining such information.
- I accept that all the data in this form and those the University is authorized to obtain will be used for purposes related to the processing and administration of my application in the university context.
- I understand that if I am a current full-time Bachelor's degree student studying UGC-funded programme in one of the local tertiary institutions or a de-registered or discontinued student of the University and I fail to declare this, I may be disqualified even after being offered admission.
- I note the general points pursuant to the Personal Data (Privacy) Ordinance as set out in the Personal Information Collection Statement and the General Data Protection Regulation.



have read and understood the above stated terms and conditions.



Not Accept

Read the "Declaration" carefully. Upon having read and understood the declaration, check the box and click "Accept" to proceed.



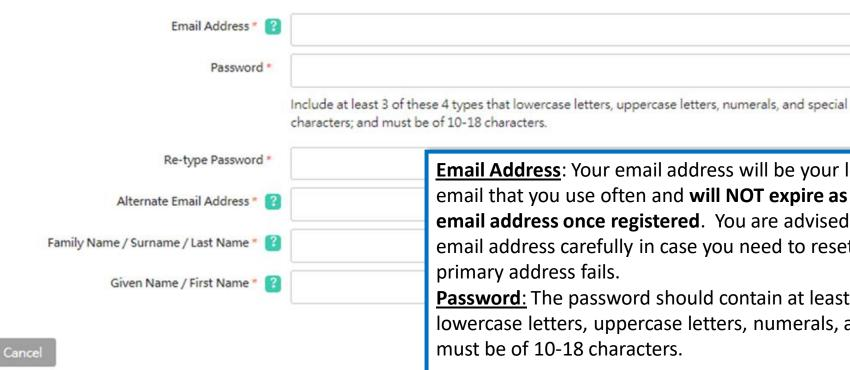
HKU Application System for Undergraduate Programmes The University of Hong Kong

Registration

Submit

Registration

Complete this section to start registering for an account with the Application System for Undergraduate Programmes at The University of Hong Kong.



Email Address: Your email address will be your login name. Choose an email that you use often and will NOT expire as you cannot change this email address once registered. You are advised to also select an alternate email address carefully in case you need to reset your password or your primary address fails.

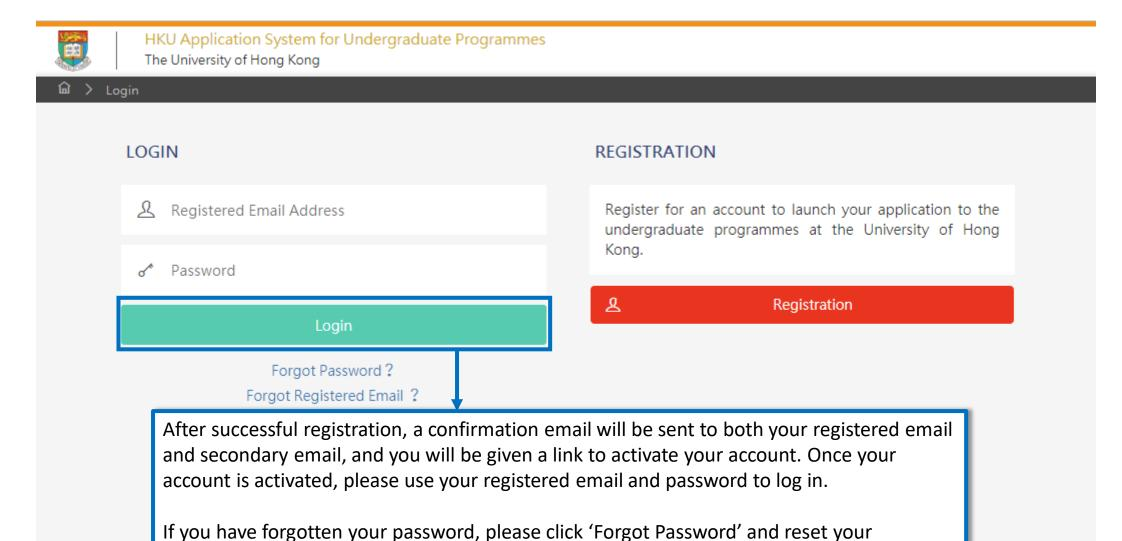
Password: The password should contain at least 3 of these 4 types that lowercase letters, uppercase letters, numerals, and special characters; and must be of 10-18 characters.

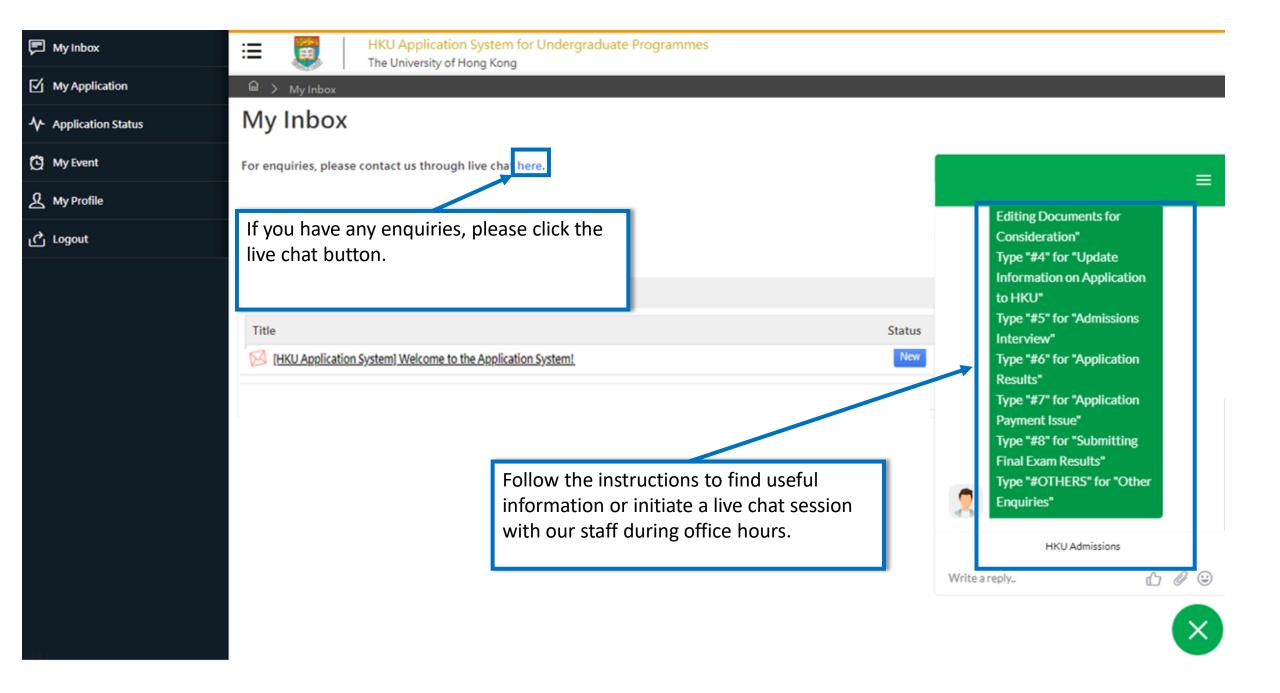
The Last Name and First Name should be identical to the ones stated on your Hong Kong Identity (HKID) Card or Passport.

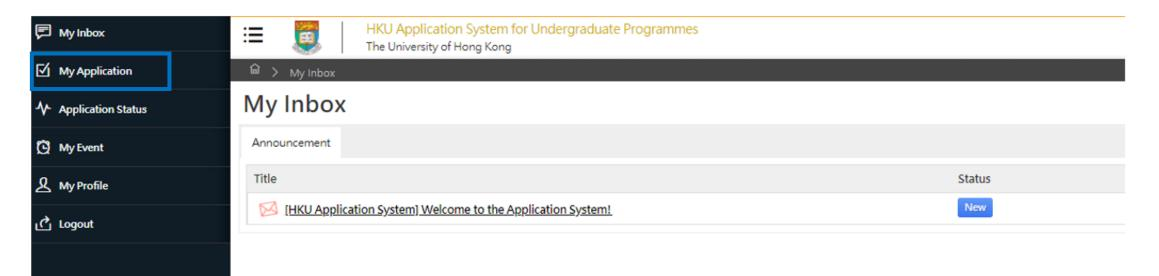
Please fill out the rest of the information carefully and accurately.

Step 2: Complete the online application

password using your registered email.

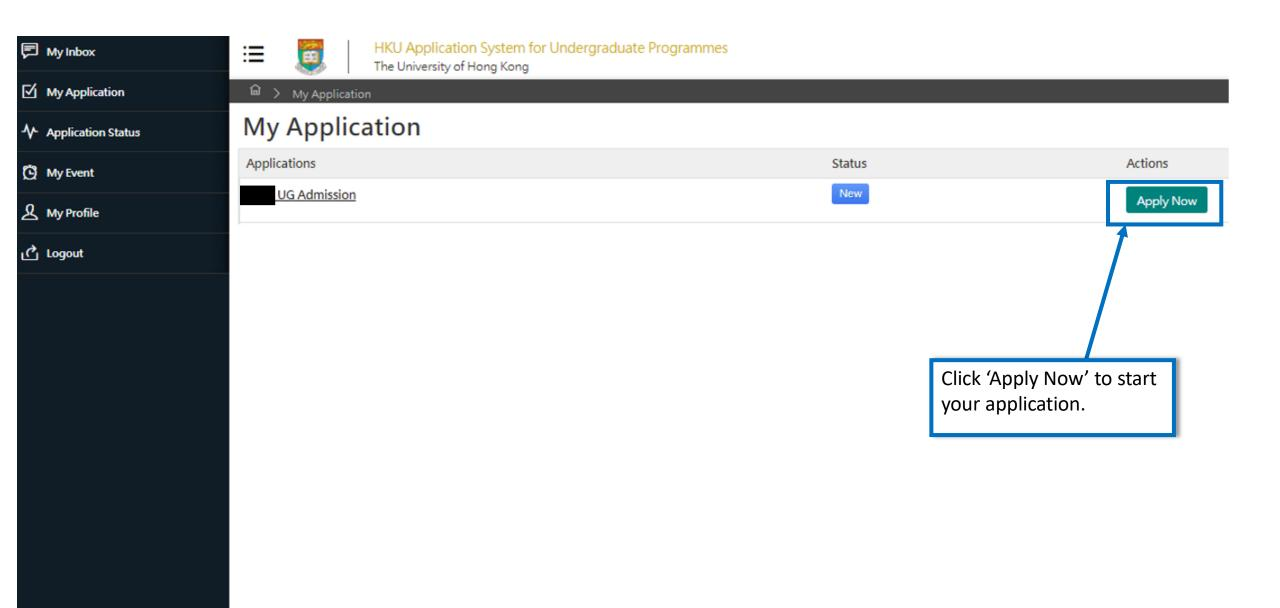


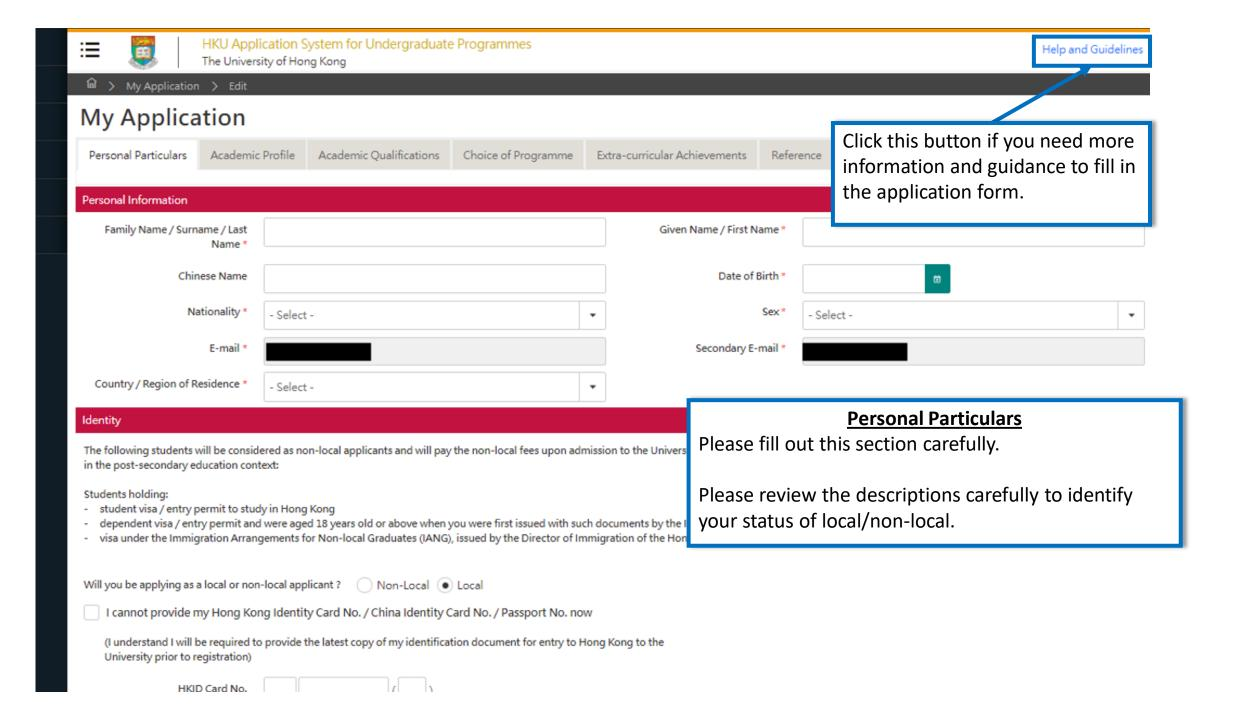




Please read the email in your inbox carefully and make sure to check the inbox regularly to receive updates from the University.

Click 'My Application' on the left panel to start your application.

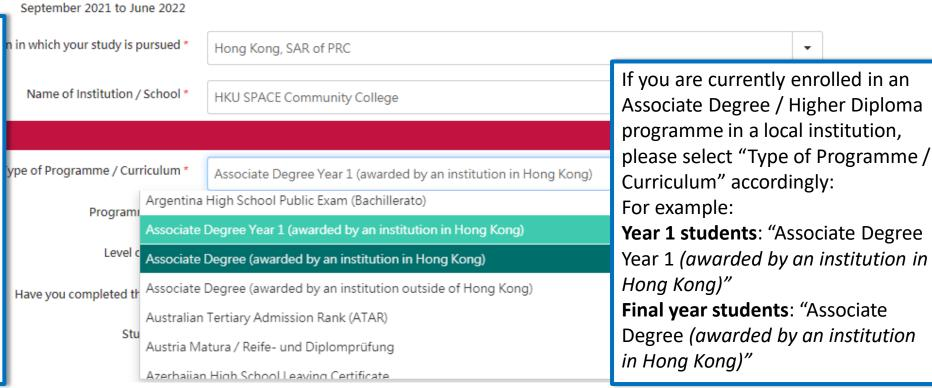


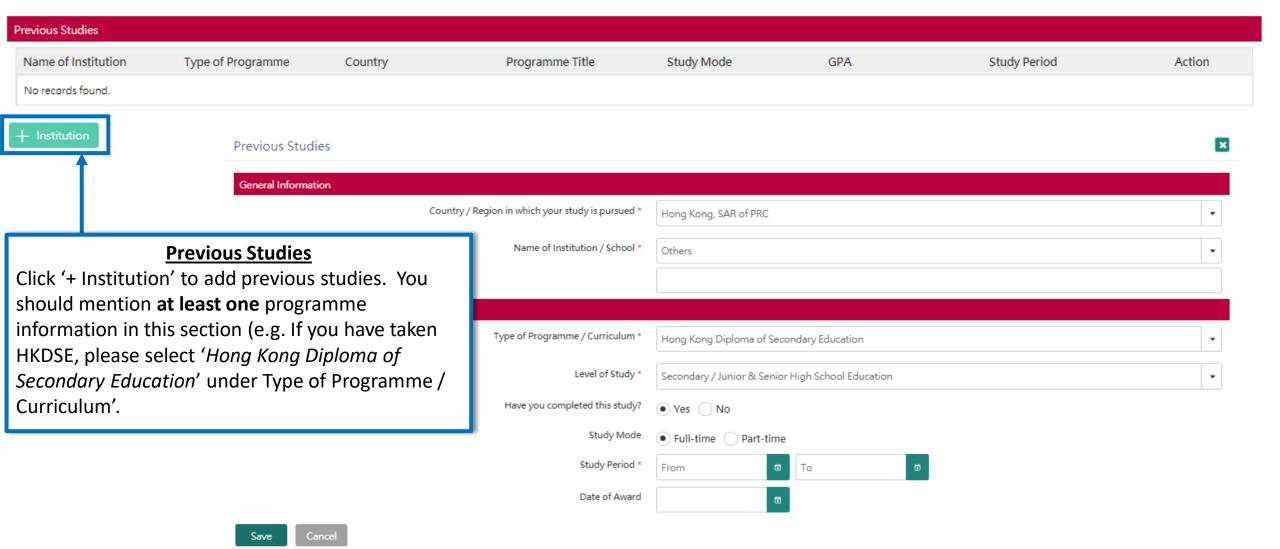


Academic Profile

Please fill out your academic history accurately.

If you are not enrolled in any academic institution between September 2021 to June 2022, check the 'I am not enrolled in any course of academic study between September 2021 to June 2022' box to go straight to the 'Previous Studies' section.





Year of Schooling

Please indicate below your highest level of qualification to be obtained by September for our evaluation purpose.

Highest Qualification to be obtained by August 2022 : *

- Select -

- Select -

Please confirm below the years of education you have received in the primary / secondary school. Short courses / summer courses / repeated studies should not be counted in this calc

Total years of schooling completed / will be completed by August 31, 2022 : 0 years full-tin

Save

Save and Next →

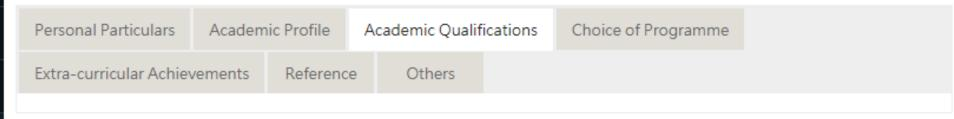
Please select your highest qualification to be obtained before enrolling in the University.

For example:

Year 1 students: "Associate Degree Year 1 (awarded by an institution in Hong Kong)"

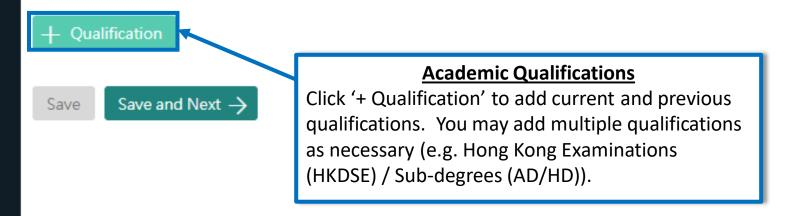
Final year students: "Associate Degree (awarded by an institution in Hong Kong)"

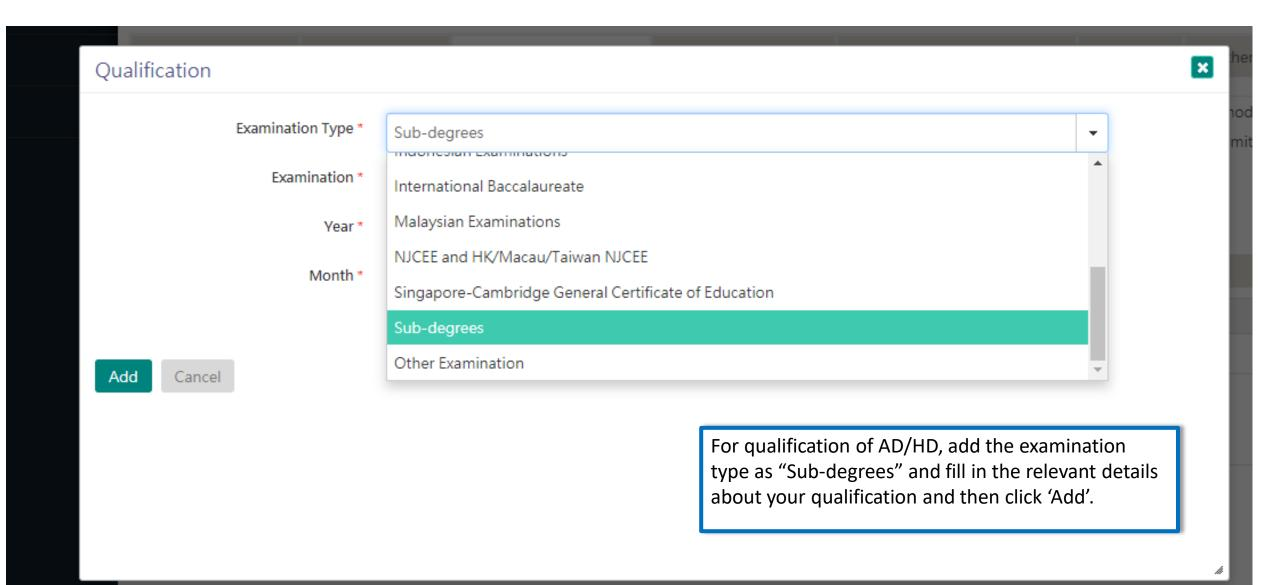
Kindly note if you have once enrolled in a bachelor's degree / higher degree programme at a tertiary institution and completed one or more year(s) of studies, irrespective of whether the qualifications have been awarded, you are NOT eligible for senior year places but can only be considered for first-year entry of our programmes. You should select 'Bachelor's Degree' under 'Highest Qualification to be obtained by August 2022.



You should include ALL your academic achievement, including academic programmes still in progress, by adding each qualification individually through the modules below.

You will be given an opportunity to upload electronic copies of transcripts / statements of results to support your application after you have successfully submitted your application. You will be given instructions to submit original / official copies of these documents if required by the Admissions Office.

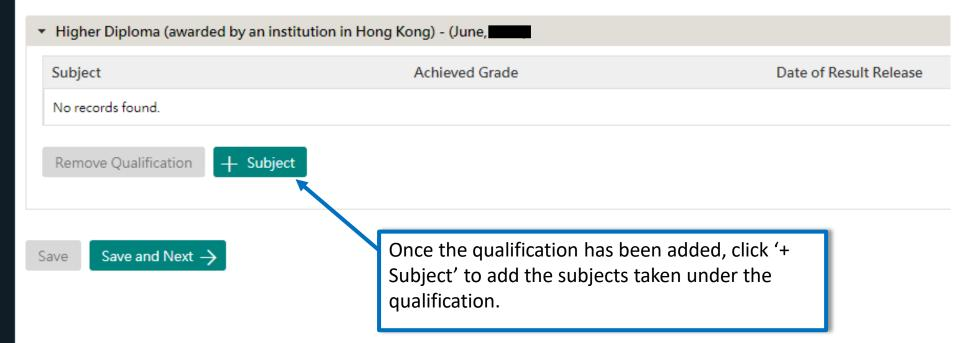




You should include ALL your academic achievement, including academic programmes still in progress, by adding each qualification individually

You will be given an opportunity to upload electronic copies of transcripts / statements of results to support your application after you have su be given instructions to submit original / official copies of these documents if required by the Admissions Office.

+ Qualification







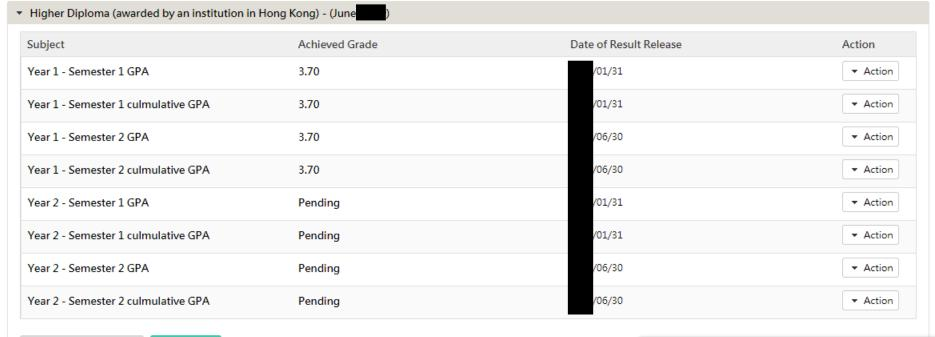


Save Success!

You should include ALL your academic achievement, including academic programmes still in progress, by adding each qualification individually through the modules below.

You will be given an opportunity to upload electronic copies of transcripts / statements of results to support your application after you have successfully submitted your application. You will be given instructions to submit original / official copies of these documents if required by the Admissions Office.

+ Qualification



Remove Qualification



Save

Save and Next →

Please select the 'Pending' option if the final grade is not yet available. You are not required to fill in Semester 3 GPA if you have not taken / will not take any course(s) in summer term. Please click "Save and Next" once you have filled in all the subjects.





HKU Application System for Undergraduate Programmes

The University of Hong Kong

You may submit an application for UP TO 5 undergraduate programmes at the University. With the exception of your top programme choices, all other programmes will be considered as equally ranked. Evaluation will take place concurrently and independently for all your programme choices. You may refer to the status of each of your programme choices under application Status on the left. Changes to your programme choices will be allowed until

1 st Choice Programme

Programme

- Select -

0323 - Dachelor of Engineening in biomedical Engineening - (real 1 Entry)

6949 - Bachelor of Biomedical Sciences - (Year 1 Entry)

6951 - Bachelor of Engineering in Engineering Science - (Year 1 Entry)

6963 - Bachelor of Engineering - (Year 1 Entry)

A101 - Bachelor of Arts - (Year 3 Entry)

A201 - Bachelor of Science in Information Management - (Year 3 Entry)

A202 - Bachelor of Science in Applied Child Development - (Year 3 Entry)

- Select -

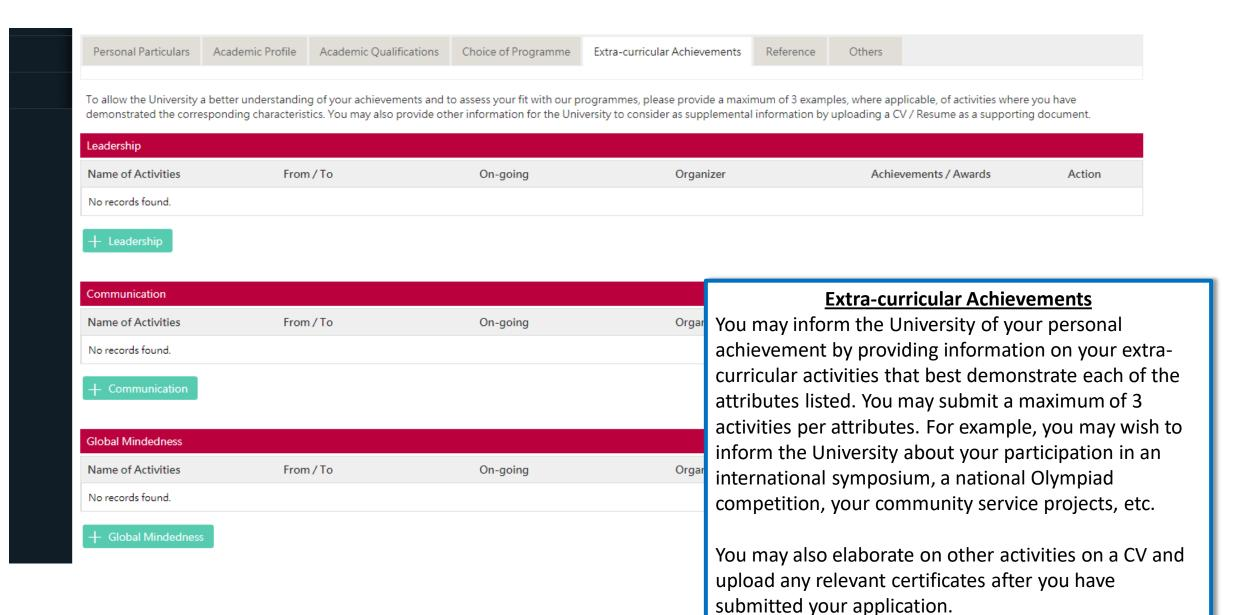
Choice of Programme

Senior year programmes are listed at the bottom of the drop-down list. In general, these programmes are only applicable if you are a local final year AD/HD* student or a local AD/HD* graduate who are also NOT currently enrolling in any Bachelor degree.

*a recognised full-time AD/HD programme of at least two years in duration from a community college in Hong Kong Please check your eligibility here:

https://admissions.hku.hk/apply/hong-kong-sub-degrees#entrance-requirements.

You may submit an application for UP TO 5 undergraduate programmes at the University (Year 1 / Year 3 Entry). Evaluation will take place concurrently and independently for all your programme choices. You may refer to the status of each of your programme choices under 'Application Status' on the left panel.



Personal Particulars Academic Profile Academic Qualifications Choice of Programme

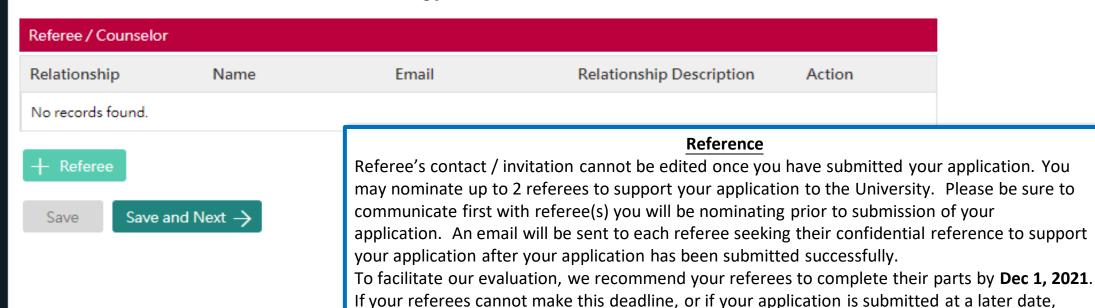
Extra-curricular Achievements Reference Others

You may nominate your counsellor to support your application to the University by providing predicted / anticipated result(s), transcripts, and reference documents.

You may also nominate up to 2 referees who may provide additional information to support your application to the University.

In the case that you are not able to find your counsellor under the "Counsellor" list, please provide your counsellors' contact information as a referee and we will be in touch accordingly.

possible.



please also communicate with them so that they can support your application as soon as

Personal Particulars

Academic Profile

Academic Qualifications

Choice of Programme

Extra-curricular Achievements

Reference

Others

Disability Information

If you have a disability, please give details in this section. Supporting documents may be required at a later stage. Information given in this section helps the university to identify the special assistance and facilities that it can provide on your admission. You may also contact the Faculty / Programme to discuss issues or your concerns.


Type of Disability

- Select
Degree of Impairment

Description


Transfer of Credits (for applicants who are currently enrolled or once enrolled in a bachelor's degree / higher degree programme)							
I wish to apply for direct entry to the following programme							
Year of Study ?	Programme ?						
I wish to apply for transfer of credits upon admission							
Save Proceed to Payment for Submission of Application →	Others Please give us any other relevant information in this section. Once you have reviewed your application, click 'Proceed to Payment for Submission of Application' to be redirected to the payment page. Supporting documents and Personal Statement can only be uploaded after the payment of application fee.						

Step 3: Pay the application fee



Payment

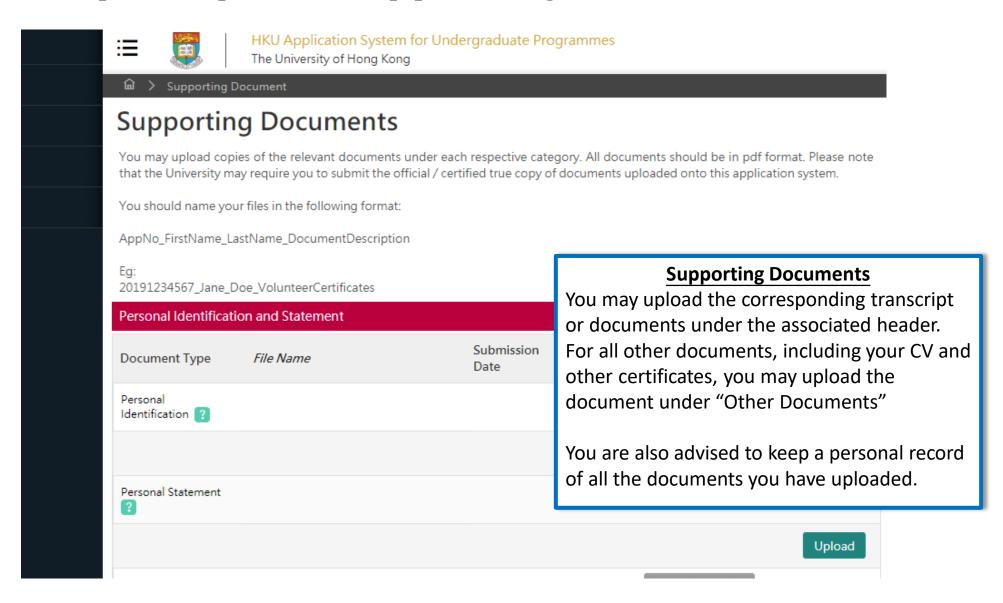
Use one of the methods to pay the application fee.



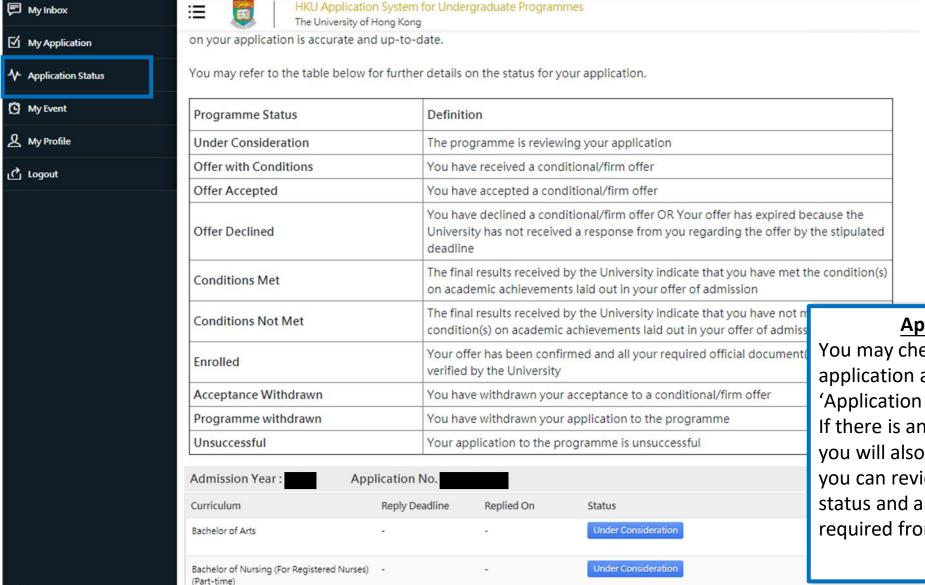
Once your submission is successful, you will receive an email with instructions on the next steps.

The status of your application will now also change from 'In Progress' to 'Submitted'. Click 'Upload Supporting Document' to submit relevant documents.

Step 4: Upload supporting documents



Step 5: Check your application status



Application Status

You may check the status of your application any time by clicking 'Application Status' on the left panel. If there is any change in your status, you will also receive an email and you can review your acceptance status and any outstanding actions required from you here.

Tips for uploading documents

- 1. If you have several files to upload, please consolidate them to one single file
- 2. File size should not exceed 10MB
- 3. File should be in pdf format only
- 4. Files cannot be viewed nor deleted after they have been uploaded (so make sure you upload the right file)
- 5. A revised document can be uploaded at any time (but the old document will still be there); the University will consider the latest upload as official

Next Steps

- 1. After submission, you will be able to log in to your application account to:
 - a) Provide/update scores not yet available at the time of application
 - b) Upload supporting documents
 - c) Update some of your personal information
- 2. You are encouraged to:
 - a) Check for our emails regularly and keep up-to-date with our information
 - b) Follow us on <u>The University of Hong Kong International Undergraduate</u>
 <u>Admissions</u> Facebook Page

Questions?

Refer to our FAQ here

Still have questions? Contact us through live chat after you have logged in to your application account